

## THE ESSENTIAL WAY

Essential Caravans is a great Australia success story. The culmination of over 35 years hands on experience in the caravan industry in Australia.

Breaking the mould of traditional manufacturer based thinking, the thinking behind Essential Caravans comes from a dealer background, a customer service background, a listening and taking the time to learn from the customers instead of telling them background.

This is Essential Caravans promise to you.

Essential Caravans have embarked on a journey of designing, creating and building the best caravans in their class. Beautiful designs, fabulous and contemporary layouts. Only the best will find their way onto our production schedule.

Essential Caravans now more than ever understand the importance of satisfying customer's needs, our features are plentiful and our price is always affordable, combine this with a luxury caravan and the formula is a winning one in anyone's language.

Standard features such as battery management systems, including solar panels, filtered water, fully galvanised tunnel boots and hatches, full ovens, internal and external speakers, tropical rated fridges right down to one piece flooring systems and 100% waterproof showers are just some of the standard features you'll find in an Essential Caravan, features others call extras.

Truly our highly experienced team of builders, planners and industry experts have set the standard and raised the bar for all others to follow.

See for yourself at your nearest authorised Essential Caravans dealership.

We know you'll love an Essential Caravan just as much as we do.







## **OUR STORY**

Hello and Welcome to Essential, my name is David Wilson and I am very proud to introduce our all new range of Essential Caravans. I can honestly say the entire range offers unheard of value for money and includes fixtures and fittings of the absolute highest standard. Standards you might normally expect to find in a caravan priced many thousands more.

Essential is a culmination of over 35 years' experience in the caravan industry.

Together with my experienced team of managers, builders, planner's and industry experts, I truly believe we are breaking the mould of what you would expect in a caravan in this price bracket.

At Essential Caravans we offer customerbased manufacturing and after sales service that only those with a Dealer background could understand and appreciate.

Far from a newcomer to the industry, I first started out as a caravan Service Manager some 22 years ago and learnt from the ground up what works and what doesn't work in a caravan. I also learnt the fact that customers want to be informed and included during the process, a lesson that is still adhered to today by all of my staff.

I then moved to Sales for several years and eventually became General Manager of a very large and successful caravan dealership. On a personal level I am now fulfilling my life-long dream of building high quality vans at an affordable price. As a result, in a few short years, we have now grown to become one of the leading manufacturers in the country, which is something I'm very proud of and is a testament to our staff, sales teams and dealer network.

Designed with the most functional, attractive and comfortable layouts in mind, I'm sure you will enjoy many years of hassle-free caravanning across our beautiful country in your very own Essential Caravan.

Wishing you many happy travels.





David Wilson

Founder & Managing Director

"Essential Caravans - Built for Life"

4 - CRUISER Range 2020

## THE **TOURING SERIES**

Essential Cruiser Caravans are built utilising over 35 years of experience and design techniques, all rolled into one exceptional caravan.

Superb finishes, top of the range appliances and a feeling of stylish elegance doesn't have to cost the world.

Backed by after Sales Service that is second to none an Essential Caravan will not disappoint even the most discerning of buyer.



### **INCLUSION LIST** - Cruiser

#### **INTERIOR**

- Premium Vinvl Flooring
- Smoke Detector
- Fire Extinguisher
- One Piece Plywood Floor
- Lift Up Under Bed Storage
- (Not standard on Single Bed models)
- Recessed Cook Top with Laminex Lid Over Stove
- Post Form Rolled Benchtops
- Plastic Cutlery Drawer Insert
- Innerspring Mattress Queen or Single Beds
- Internal Roof Height of 6'8"
- Large Mirror in Ensuite
- Large Stylish Grab Handle on
- Entry Wall at door (Where available)
- Stylish Positive Locking European Door
- latches with Soft Open Gas Struts Smooth Glide Drawers on Metal Runners
- Tri-Fold Café Table or L-Shaped Lounge
- Plush Upholstery with Side Swabs to Dinette Separate Shower & Toilet Ensuite with
- Glass Door Shower
- Full Height Linen Cupboard in Ensuite with single drawer above External Generator Compartment (except Design 2-1 and Design 10)
- Full Laminate Splashback & Benchtops
- 2 x Single Towel Rails and Toilet Roll Holder
- Bed Head Padding
- Bulk Heads with LED strip Lighting -
- Kitchen/Lounge area only Drop Down Doors to Inner Seats
- Wardrobe Cutouts with 240V and **USB Sockets**

- LED Entry Light and Grab Handle - 12V Fan Hatch to Shower & Toilet
- Top Load Washing Machine (Design 2 Fitted with wall mount WM) (Design 9 fitted with front loading WM)
- Porcelain Bowl Toilet
- 50Amp Anderson Plug
- Portable Solar Panel Charge Point

#### **ELECTRICAL**

- LED External Clearance, Side and Tail Lights
- 1 x LED External Annexe Light
- LED Lighting Roof, Kitchen, Ensuite

- 1 x 170W Solar Panel and 30Amp regulator

- 12 Pin Trailer Plug with Charging and Fridge

Separate Freezer. Tropical Rated Vented

Power Points (2 x Bedroom, 1 x Kitchen,

240V 15Amp Inlet & 240V 10Amp Outlet

Reversing Camera and Car Monitor Kit

through Roof. Fridge size supplied

Roof Top Digital Amplified TV Antenna

- 2 x LED Reading Lights in Bedroom Smart Charger - Battery Pack incl.

BMPRO PM & 100Amp DC Battery

- 24" Flatscreen TV/DVD combo on

- 3 x Gas & 1 x 240V Hotplates with

Gas/Electric Hot Water System

Cycle A/C or equivalent A/C

3 Way GAS/ELEC. Fridge with

- Circuit Breaker Earth Leakage

12V/USB socket at Kitchen table,

each Bedside and Outside Table

- TV Coaxial Point at Outside Table

IBIS Air Command MK4 Reverse

Wall Mounted Bracket

Cooling Capabilities

Griller and Full Oven

Microwave Oven

12V Rangehood

Separate 2 door

1 x Lounge, 1 x Ensuite)

- 2 x Internal Roof Speakers

2 x External Marine Speakers

CD/Radio Player

- 2 x LED Reading Lights in Lounge
- 'Midge Proof' Flyscreens
- Black External Trim
- (included in Design IC, ID, IF and 8 only) Fully Galvanized Lined Front Tunnel
- Boot with Large Access Doors to Both Sides
- High Profile White Aluminium Cladding
- Aluminium Composite Panel Front and Rear
- Security Mesh Locking Door

- 1 in Lounge (Design 1 1 x Skylight Only) Quality Metal Grab Handles to
- External Large Fold Down Picnic Table Fully Galvanised Lined Generator
- and Design 10)

#### PLUMBING

- Flick Mixer Taps Kitchen and Ensuite

- 2 x Lockable Water Tank Inlet
- 2 x 9Kg Gas Bottles with Changeover
- 12V Water Pump
- Large Deep Bowl Stainless Kitchen Sink with Drainer

#### **EXTERIOR**

- Fully Insulated Roof and Walls with Meranti Timber Frame (Gold Batt Fibreglass
- to Roof and Styrofoam to Walls)
- Quality Roll Out Awning
- Double Glazed Push Out European Style Windows & Integrated Blinds with
- - Front Window with Protector Shade
- Black Checker-Plate Front, Sides & Rear (1 Sheet High, 300mm High)

- 2 x Radius Cnr Main Door
- 2 x Mini Roof Skylights with
- Blind & Flyscreen 1 in bedroom +
- Each Corner of Van
- Compartment (except Design 2-1
- Checkerplate Door Entry Surround
- Wheel Spats

- Mains Pressure Water Inlet
- Waste Water Outlet
- 2 x Up to 95L Water Tanks
- Selector Tap and Gas Regulator

- A-Frame Mains Pressure Tap
- External Gas Bayonet near Front Tunnel Boot
- Digital Water Tank Gauges
- China Vanity to Ensuite
- Filtered Water Tap at Kitchen Sink

#### CHASSIS

- Supagal Australian Made Chassis
- 4" Heavy Duty Chassis up to 21'6 models
- 6" Heavy Duty Chassis above 21'6 models
- 2" Raiser on 4" chassis only 205/70/R15 Light Truck Tyres & 15"
- Alloy Wheels up to 21'6 models 235/75/R15 All Terrain Tyres & 15" Alloy
- Wheels above 21'6 models 245/75/R16 All Terrain Tyres & 16" Alloy
- Wheels (Design 1 & 1-1 only) 8" Jockey Wheel
- Wind Up Jack and Wheel Brace
- 50mm Ball Coupling Heavy Duty 3 Arm Bumper
- Spare Wheel Fitted to Bumper Bar
- Lockable Coupling with Twin Safety Chains 10" Electric Brakes to All Wheels Except
- Design 1 and Design 1-1 uses 12" Brakes Straight Hollow Axles except Design 1and Design 1-1 use solid 2.5T Beam Axle
- A-Frame Tap with Protection
- Drop Down Stabilizer Jack Legs Break-Away Safety System
- Galvanised Wheel Arches Water Tank Galvanised
- Stoneguard Protection Leaf Spring Suspension
- Mesh Rack on A-Frame Large Jockey Wheel Clamp













6 - CRUISER Range 2020 ESSENTIALCARAVANS.COM - 7

## THE **FAMILY SERIES**

**Essential Cruiser Family** Vans are designed and built by families for families.

Available with seperate Shower and Toilet or without. There is sure to be an Essential Family designed that's built just right for your family.

Family holidays will never be more rewarding than traveling together in an Essential Family Caravan



### **INCLUSION LIST - Family Cruiser**

#### **INTERIOR**

- Premium Vinyl Flooring
- Large Cupboard Door to under Bunk Storage (2 bunk model only)
- Concertina Door to separate Bunk Area
- Smoke Detector
- Fire Extinguisher
- One Piece Plywood Floor
- Lift Up Under Main Bed Storage
- Recessed Cook Top with Laminex Lid Over Stove
- Post Form Rolled Benchtops
- Plastic Cutlery Drawer Insert
- Innerspring Mattress Queen 6'2 x 5' Internal Roof Height of 6'8"
- Smooth Glide Drawers on Metal Runners
- Stylish Positive Locking European Door Latches with Soft Open Gas Struts
- Mirror in Ensuite
- L-Shape Lounge (Design 1F, Design 2F & Design 2-6 std.)
- Club Lounge (Design 2-5F and Design 3F std.)
- Plush Upholstery with Side Swabs to Dinette Separate Shower & Toilet Ensuite
- with Glass Door Shower
- 2 x Single Towel Rails and Toilet Roll Holder Bed Head Padding
- Bulk Heads with LED strip Lighting Kitchen/Lounge area only
- Wardrobe Cutouts with 240V and USB Sockets
- Linen Cupboard Storage (Design 2-6 Only)

#### **ELECTRICAL**

- LED External Clearance, Side
- and Tail Lights
- 1 x LED External Annexe Light
- LED Lighting Roof, Kitchen, Ensuite
- 2 X LED Reading Lights in Bedroom
- 2 x LED Reading Lights in Lounge
- Smart Charger Battery pack incl. BMPRO PM, 1 x 100Amp DC Battery
- 1 x 170w Solar Panel and 30Amp Regulator
- Roof Top Digital Amplified TV Antenna
- 24" Flatscreen TV/DVD Combo on
- Wall Mounted Bracket CD/Radio Plaver
- 2 x Internal Roof Speakers
- 2 x External Marine Speakers
- 12 Pin Trailer Plug with Charging and Fridge Cooling Capabilities
- 3 x Gas & 1 x 240V Hotplates with Griller and Full Oven
- Microwave Oven
- Gas/Electric Hot Water System
- 3 Way GAS/ELEC Fridge with
- Separate Freezer. Tropical Rates and Vented through Roof. Fridge size supplied Separate 2 door
- IBIS Air Command MK4 Reverse Cycle AC or equivalent Air-Conditioner
- 12V Rangehood
- Power Points (2 x Bedroom, 1 x Kitchen,
- 1 x Lounge, 1 x Ensuite)
- 240V 15Amp Inlet & 240V 10Amp Outlet
- Circuit Breaker & Earth Leakage
- Reversing Camera and Car Monitor Kit 12V/USB socket at Kitchen table, each Bedside, Outside Table and each Bunk
- TV Coaxial Point at Outside Table
- LED Entry Light and Grab Handle
- 12V Fan Hatch to Shower & Toilet
- Porcelain Bowl Toilet
- 50Amp Anderson Plug
- Portable Solar Panel Charge Point

#### **EXTERIOR**

- New Look Shape and Decals
- Large Access Hatch Door to Under Bunk
- Storage (2 bunk model only) Fully Insulated Roof and Walls with Meranti
- Timber Frame (Gold Batt Fibreglass Roof and Styrofoam to Walls)
- Quality Roll Out Awning
- Double Glazed Push Out European Style Windows & Integrated Blinds with 'Midge Proof' Flyscreens
- Front Window & Protector Shade (Included in Design 1JF only)
- Fully Galvanised Lined Front Tunnel Boot with Large Access Doors to Both Sides
- Black Checker-Plate Front & Rear (1 Sheet
- High, Sides 300mm High)
- Black External Trim
- High Profile White Aluminum Cladding
- Aluminum Composite Panel Front and Rear Security Mesh Locking Door 2 Radius Cnr Main Door
- 2 x Mini Roof Skylights with Blind & Flyscreen 1 in Bedroom + 1 in Lounge
- Quality Metal Grab Handles to each Corner of Van
- External Large Fold Down Picnic Table Checkerplate Door Entry Surround
- Wheel Spats
- Galvanised Lined Storage Box (Design 2-6 Only)

### PLUMBING

- Flick Mixer Taps Kitchen and Ensuite Mains Pressure Water Inlet
- Waste Water Outlet
- 2 x Lockable Water Tank Inlet
- 2 x Up to 95L Water Tanks
- 2 x 9Kg Gas Bottles with Changeover
- Selector Tap and Gas Regulator 12V Water Pump
- Large Deep Bowl Stainless Kitchen Sink with Drainer
- Frame Mains Pressure Tap

- External Gas Bayonet near Front Tunnel Boot
- Digital Water Tank Gauges
- China Vanity to Ensuite
- Filtered Water Tap at Kitchen Sink

#### CHASSIS

- 4" Heavy Duty Chassis, 6" Heavy Duty
- Chassis on Chassis over 21'6
- 4" A-Frame Return to Spring Hangers, 6" A-Frame Return to Spring Hangers on chassis over 21'6
- 2" Raiser on 4" chassis only
- 205/70/R15 Light Truck & 15" Alloy Wheels. 235/75R15 All Terrains on chassis over 21'6
- 8" Jockey Wheel
- Wind Up Jack
- 50mm Ball Coupling
- Heavy Duty 3 Arm Bumper Spare Wheel Fitted to Bumper Bar Bolt On
- Lockable Coupling with Twin Safety Chains
- 10" Electric Brakes to All Wheels
- Straight Axles Hollow
- A-Frame Tap with protector
- Drop Down Stabilizer Stands Brakesafe Break-Away Safety System
- Galvanized Wheel Arches
- Water Tank Stoneguard/s
- Leaf Spring Suspension Mesh On A-Frame





















8 - CRUISER Range 2020 ESSENTIALCARAVANS.COM - 9

## THE **V-PLUS SERIES**

When it comes to creating treasured memories with your family that will last a lifetime, the Essential V Plus is the perfect caravan.

Stylish, affordable and packed full of family friendly features. The Essential V-Plus is the perfect caravan for you and your family to escape.

Purpose built for the modern family wanting freedom of choice and the ability to take off at a moments notice the V-Plus is sure to please.

Live the dream today in an Essential V-Plus Family Van.



### **INCLUSION LIST - V-PLUS**

#### INTERIOR

- Premium Vinyl Flooring
- Smoke Detector Fitted
- Fire Extinguisher Fitted
- One Piece Plywood Floor
- Lift-Up Under Bed Storage (Not available on Single Beds)
- Recessed Cook Top with Lid over Stove
- Post Form Rolled Benchtops
- Plastic Cutlery Drawer Insert

Main bed only

- Innerspring Mattress Queen 6'2" master
- Internal Roof Height of 6'8"
- Large Stylish Grab Handle on Entry Wall at Door
- Drawers on Metal Runners
- Stylish Positive Locking Door Latches with Gas Struts
- Gloss Cupboard Doors Throughout
- L-Shape or Club Lounge (no TIC Cushion Inc)
- Plush Upholstery with Side Swabs to Dinette
- Full Laminate Splashback and Benchtops
- Bed Head Padding

#### **ELECTRICAL**

- LED External Clearance, Side and Tail Lights
- 1 x LED External Annexe Light
- LED Interior Lighting throughout
- 2 x LED Reading Lights in Bedroom
- 2 x LED Reading Lights in
- Lounge and 1 per Bunk Smart Charger - Battery pack incl. BMPRO PM, 1 x 100Amp DC Battery
- 120W Solar Panel
- Roof Top Digital TV Antenna
- 24" Flatscreen TV on Wall Mounted Bracket
- CD/Radio Player with
- 2 x Internal Roof Speakers 12 Pin Trailer Plug with Charging
- 3 x Gas & 1 x 240V Hotplates with Griller
- Microwave Oven
- Gas/Electric HWS Toilet Shower Models ONLY

and Fridge Cooling Capabilities

- 3 Way GAS/ELEC. Fridge with Separate Door Freezer - Vented through Roof
- Roof Top Reverse Cycle Air Conditioner 12V Rangehood
- Power Points ( 2 x Bedroom, 1 x
- Kitchen, 1 x Lounge, 1 x at each Bunk) 240V 15Amp Inlet & 240V 10 Amp Outlet
- Circuit Breaker & Earth Leakage
- 12V/USB socket at Kitchen table, each Bedside, Outside Table
- TV Coaxial Point at Outside Table
- Entry Light and Grab Handle
- Porcelin Bowl Toilet (Shower Models Only)
- 50Amp Anderson Plug
- Portable Solar Panel Charge Point

#### **EXTERIOR**

- Fully Insulated Roof and Walls with Meranti Timber Frame
- Quality Black Roll Out Awning
- Double Glazed Push Out Windows
- Integrated Blinds
- Galvanized Front Tunnel Boot with Large Access Doors
- Silver checker plate front & Rear 1 Sheet high, Sides 300mm High
- Black External Trim
- Aluminium Composite
- Grey Gloss rear panel
- Smooth LOW Profile Aluminium Cladding
- Security Mesh Locking Door 2 Radius
- Cnr Main Door
- 2 x LED Mini Roof Skylights with Blind & Flyscreen (1 in Bedroom + 1 in Lounge)
- Grab Handles to Each Corner of Van
- External Fold Down Picnic Table
- Checkerplate Door Entry Surround
- J Mould Wheel Spats

#### PLUMBING

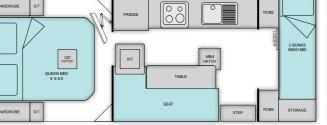
- Mains Pressure Water Inlet
- Waste Water Outlet
- Lockable Water Tank Inlet
- 1 x 95L Water Tanks (Non Shower Van)
- 2 x 95L Water Tanks (Shower Van)
- 12V Water Pump
- 1 x 9kg gas bottle in non shower models
- 2 x 9kg gas bottles on shower models
- A-Frame Mains pressure Tap Vanity to Ensuite. (where applicable)

- Water Tank Gauge
- Large Deep Bowl Stainless Kitchen Sink with Drainer
- Flick Mixer Tap Kitchen and Ensuite (Toilet Shower Models ONLY)

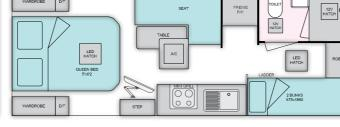
#### **CHASSIS**

- SupaGal Australian Made Heavy Duty Chassis
- 205/70/R15 Light Truck Tyres and 15" Alloy Wheels
- 8"Jockey Wheel
- Wind Up Jack
- 50mm Ball Coupling
- Heavy Duty 2 Arm Bumper Spare Wheel Fitted to Bumper Bar Bolt On
- Lockable Coupling with Twin Safety Chains
- 10" Electric Brakes to All Wheels.
- Straight Axles
- A-Frame Tap Protection
- Drop Down Stabilizer Stands
- Brakesafe Break-Away Safety System
- Galvanized Wheel Arches
- Water Tank Stoneguards
- Leaf Spring Suspension





FAMILY 1 - 20'



FAMILY 1-5 - 20'6



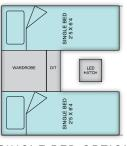




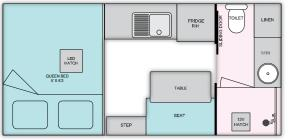
## THE TOURING SERIES



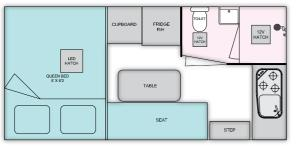
\*All Listed Measurements are External



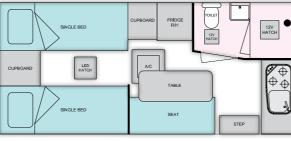
SINGLE BED OPTION



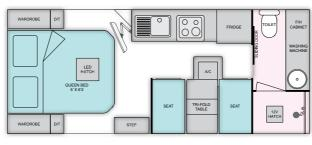




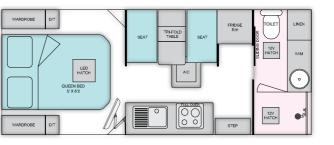
VAN 1D - 15'



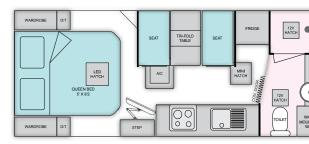
VAN 1F - 16'



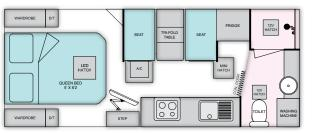
VAN 1 - 18'6"



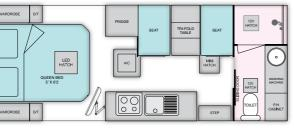
VAN 1-1 - 18'8"



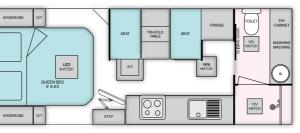
VAN 2 - 19'



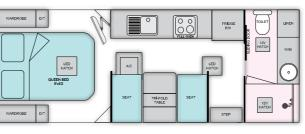
VAN 2-1 - 19'



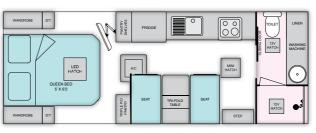
VAN 3 - 19'6"



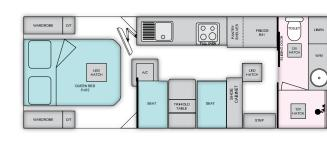
VAN 4 - 19'8"



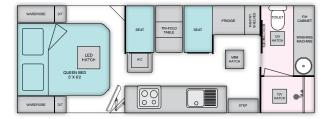
VAN 5 - 20'



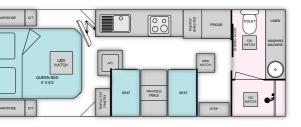
VAN 5-1 - 20'6"



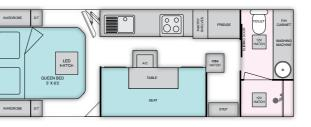
VAN 5-2 - 20'6"



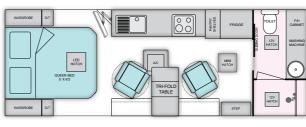
VAN 6 - 21'



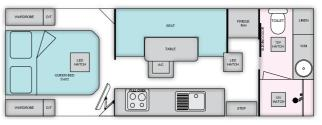
VAN 6-1 - 21'



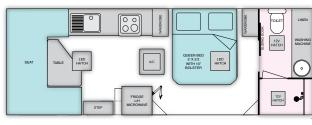
VAN 7 CLUB- 21'6"



VAN 7 RECLINER - 21'6"



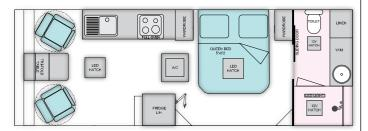
VAN 7-1 - 21'6"



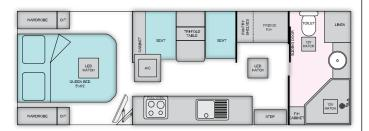
VAN 8 CLUB - 21'10"

# THE TOURING **SERIES**

\*All Listed Measurements are External



VAN 8 RECLINER - 21'10"



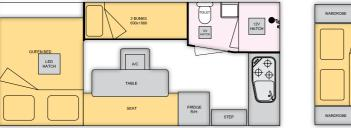
VAN 9 - 21'10"



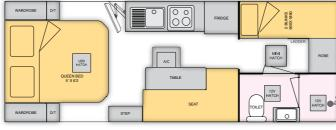
VAN 10 - 22'10"

# THE FAMILY **SERIES**

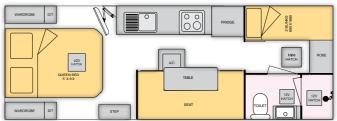
\*All Listed Measurements are External



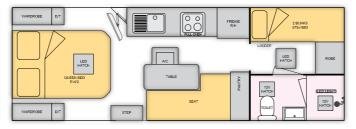
FAMILY 1JF - 17'6"



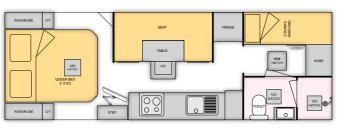
FAMILY 2 - 21'



FAMILY 2-5 - 21'10"



FAMILY 2-6 - 21'10"



FAMILY 3 - 22'10"



## **OUR PARTNERS**

We Only Use Trusted Leading Industry Products and Suppliers.











#### AL-KO BRAKES & AXLES

Globally recognized by caravanners A leading international supplier around the world. AL-KO is recognised as the pioneer in the manufacturer of brakes and axles specifically designed for caravans and motor homes.

# **♦** DOMETIC

## DOMETIC GROUP FRIDGES & AWNINGS

of refrigerators, awnings, roof hatches, toilets and other premium comfort accessories for the caravan, motor home and RV market here in Australia and

## **THETF**RD Loving leisure

#### THETFORD OVENS & COOKTOPS ATRY AUSSIE TRAVELLER

A well established brand for over 40 years. A world market leader in refrigerators and cooking equipment to the RV industry. Thetford uses the highest quality materials and thoroughly tests each appliance to ensure its ultimate safety - and performance.



A 100% Australian owned company specializing in manufacturing and distributing products such as, awnings and annexes and other essential caravan and touring components.




#### MAKING ANYWHERE HOME

At Camec, we live to create outdoor comfort wherever the road may take you. With an online store, retail outlets and stockists across Australia and New Zealand, we have all the parts and accessories when, and where, you need them to make your RV and caravan experience feel just like home.



For over 25 years NCE has been supplying the RV industry with a range of timbers and electrical accessories. DesignRV have forged a strong business relationship, resulting in a range of innovations, custom products and exclusive options for our customers.

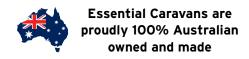
ESSENTIALCARAVANS.COM - 15 14 - CRUISER Range 2020





## National Manufacturing Headquarters

OFFICE ADMINISTRATION & MANUFACTURING 68 - 74 National Boulevard, Campbellfield, Victoria Australia 3061



(03) 9357 5934













